

Device Features

- Single Fixed 3.3V supply
- Gain = 14.0 dB @ 3500MHz
- Output P1 dB = 14.0 dBm @ 3500MHz
- 5G NR ACLR = 2.5 dBm @ 3500MHz
- Internally matched to 50 ohms
- RoHS2-compliant SOT-363 SMT package

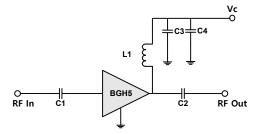
Product Description

The BGH5 is a BroadBand, HBT Amplifier that is ideal for applications demanding high linearity in a wideband of 40-6000 MHz. The BGH5 is internally matched to 50 Ohms and requires no external matching components. It is available in RoHS2-compliant SOT363 SMT package. These devices are 100% DC and RF tested to assure quality and performance.

Applications

- Mobile Infrastructure
- LTE / WCDMA / EDGE / 5G NR / WIFI
- General Purpose Wireless

Applications Circuit



Application Circuit Values Example					
Freq.	.q. 0.04 ~ 1GHz 1 ~6G				
C1	1 nF	10 pF			
C2	1 nF	4 pF			
C3	100 pF	100 pF			
C4	1 nF	1 nF			
L1	1 uH	15 nH			

BeRex


•website: <u>www.berex.com</u>

•email: sales@berex.com

Rev. 1.0

Specifications and information are subject to change without notice. BeRex is a trademark of BeRex. All other trademarks are the property of their respective owners. © 2022 BeRex

Part Marking (XX:Wafer number)



Pin Description				
RF IN	3			
RF OUT	6			
GND	1,2,4,5			

Electrical Specifications

Device performance _ measured on a BeRex evaluation board at 25°C, Vc=3.3V, 50 Ω system.

Parameter	Conditions	Min	Тур	Max	Unit
Operational Frequency Range		40		6000	MHz
Test Frequency			3500		MHz
Gain		12.5	14.0		dB
Input Return Loss			-16.5		dB
Output Return Loss			-11.5		dB
Output IP3	0 dBm / tone , Δf=1 MHz	23.0	26.0		dBm
Output P1dB		13.0	14.0		dBm
5G NR ACLR [*]		1.5	2.5		dBm
Noise Figure			3.3		dB

*ACLR Channel Power measured at -50dBc.

- 5G set-up: 3GPP 5G NR, 100MHz BW, ±100MHz offset, PAR 9.5 at 0.01% Prob.

Recommended Operating Conditions

Parameter	Min	Тур	Max	Unit
Bandwidth	40		6000	MHz
I _c @ (Vc = 3.3V)	40	50	60	mA
Vc	3.0	3.3	3.6	V
dG/dT		0.01		dB/°C
R _{TH}		52		°C/W
Operating Case Temperature	-40		+105	°C

Electrical specifications are measured at specified test conditions.

Specifications are not guaranteed over all recommended operating conditions.

Absolute Maximum Ratings

Parameter	Rating	Unit
Storage Temperature	-55 to +155	°C
Junction Temperature	140	°C
Supply Voltage	+4	V
Supply Current	130	mA
Input RF Power	27	dBm

Operation of this device above any of these parameters may result in permanent damage.

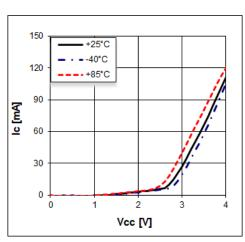


Typical Performance (Vc=3.3V, Ic=50mA, T=25°C)								
Parameter				Frequency				Unit
	70	500	900	2140	3500	4500	5800	MHz
Gain	20.2	18.8	18.1	16.3	14.0	12.5	10.1	dB
S11	-11.8	-17.6	-17.6	-18.4	-16.5	-14.3	-10.9	dB
S22	-12.3	-13.9	-11.4	-13.3	-11.5	-10.2	-6.4	dB
OIP3	31.3	31.1	30.0	28.4	26.0	24.2	21.6	dBm
P1dB	14.1	14.3	14.4	15.3	14.0	12.4	10.4	dBm
LTE 20M ACLR *	5.4	5.4	5.4	5.1	-	-	-	dBm
5G NR ACLR *	-	-	-	-	2.5	1.0	-1.6	dBm
Noise Figure	3.0	3.2	3.1	3.3	3.3	3.5	4.0	dB

*ACLR Channel Power measured at -50dBc.


- LTE set-up: 3GPP LTE, FDD E-TM3.1, 20MHz BW, ±20MHz offset, PAR 9.75 at 0.01% Prob.

- 5G set-up: 3GPP 5G NR, 100MHz BW, ±100MHz offset, PAR 9.5 at 0.01% Prob.



V-I Characteristics

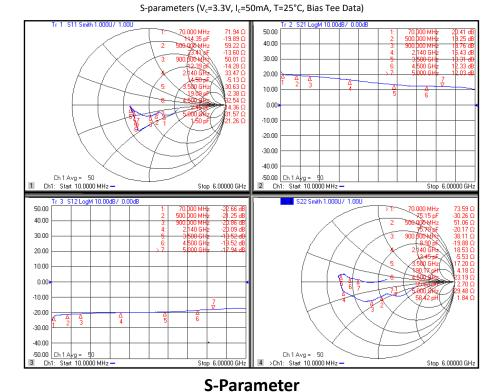
BeRex SOT-363 Evaluation Board



*Dielectric constant _ 4.2 *RF pattern width 52mil *31mil thick FR4 *Without vias under device degrade device performance.

•email: <u>sales@berex.com</u>





Typical Device Data

(V_c = 3.3V, I_c = 50mA, T = 25 °C, calibrated to device leads, Bias Tee Data)

Freq	S11	S11	S21	S21	S12	S12	S22	S22
[MHz]	Мад	Ang	Mag	Ang	Mag	Ang	Mag	Ang
100	0.19	-34.35	9.98	168.89	0.08	10.07	0.25	-43.94
500	0.15	-50.03	9.17	155.55	0.09	4.67	0.20	-76.65
1000	0.14	-91.31	8.51	135.54	0.09	2.75	0.27	-115.17
1500	0.16	-124.20	7.69	116.00	0.10	-0.20	0.35	-141.04
2000	0.19	-154.34	6.84	97.88	0.10	-4.00	0.45	-162.06
2500	0.23	-170.55	5.89	80.51	0.10	-8.09	0.49	-175.87
3000	0.24	-175.82	5.15	66.49	0.10	-11.46	0.52	172.58
3500	0.24	-171.08	4.61	52.46	0.11	-15.89	0.49	169.17
4000	0.23	-153.05	4.21	41.95	0.11	-19.38	0.44	167.30
4500	0.27	-130.27	4.13	29.53	0.12	-24.90	0.36	172.28
5000	0.34	-116.06	3.99	16.84	0.13	-32.23	0.25	173.42
5500	0.35	-108.69	3.81	0.80	0.14	-43.10	0.11	-176.01
6000	0.25	-84.74	3.17	-16.44	0.14	-56.32	0.14	13.85

BeRex

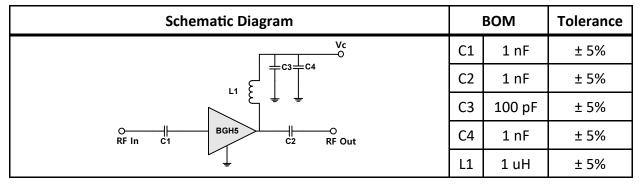
•website: <u>www.berex.com</u>

•email: <u>sales@berex.com</u>

Specifications and information are subject to change without notice. BeRex is a trademark of BeRex.

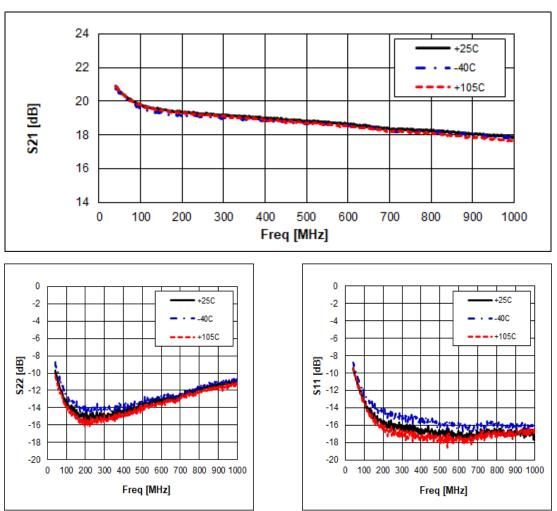
All other trademarks are the property of their respective owners. $\ensuremath{\mathbb{C}}$ 2022 BeRex





RF Application Circuit: 40 – 1000MHz

Typical Performance



V_c = 3.3V, I_c = 50mA, T=25°C

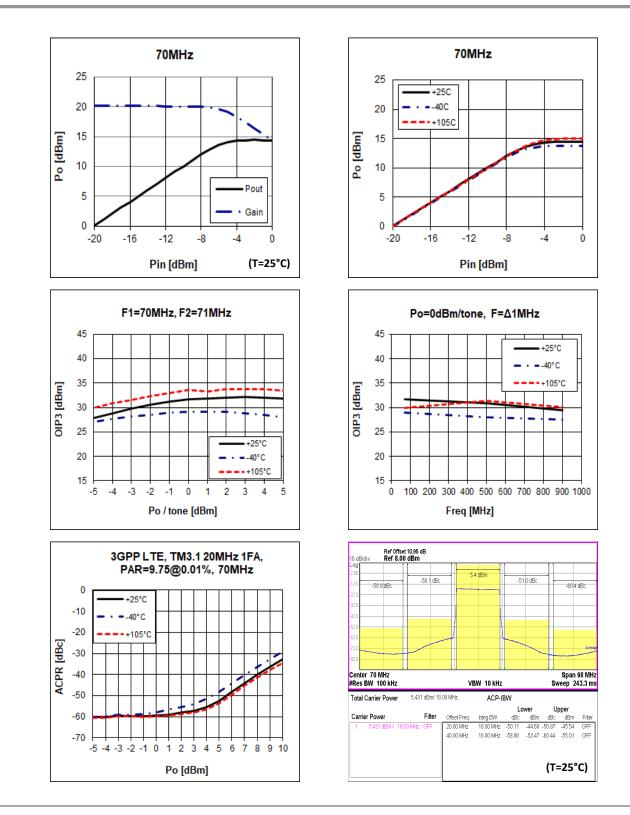
BeRex

•email: sales@berex.com



BGH5

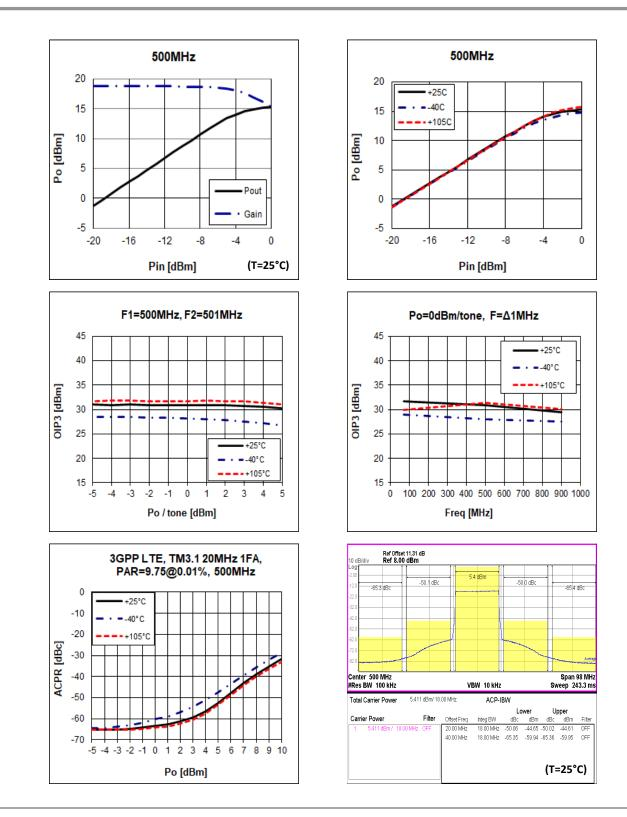
40-6000 MHz BROADBAND AMPLIFIER



•website: <u>www.berex.com</u>

•email: sales@berex.com

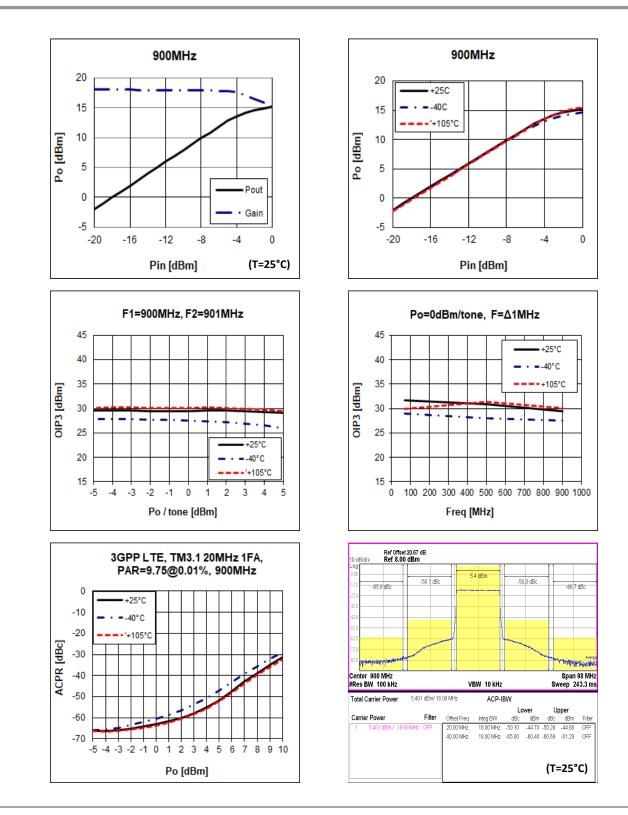




•website: <u>www.berex.com</u>

•email: sales@berex.com

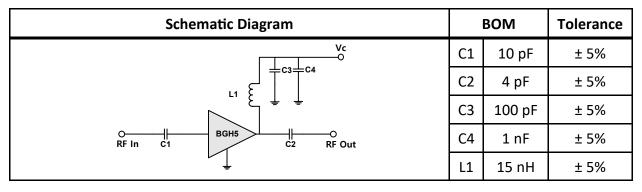




•website: <u>www.berex.com</u>

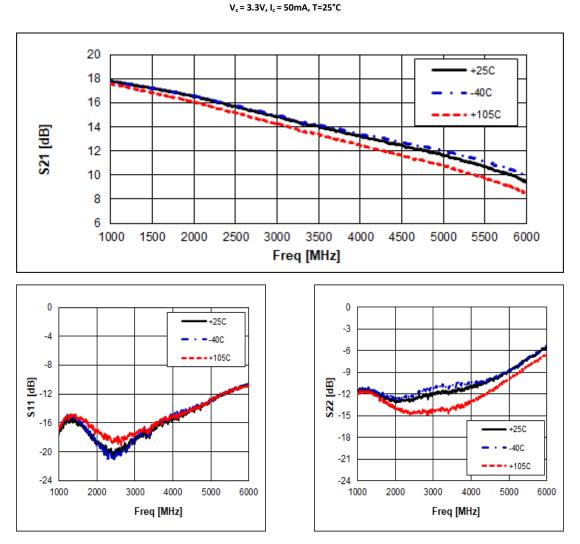
•email: <u>sales@berex.com</u>





RF Application Circuit: 1000 – 6000MHz

Typical Performance



BeRex

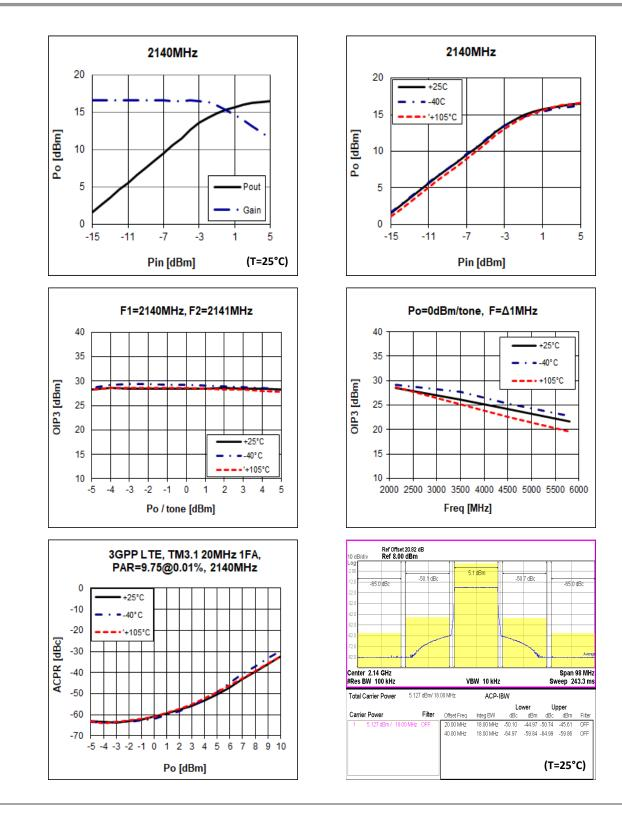
•website: <u>www.berex.com</u>

•email: sales@berex.com



BGH5

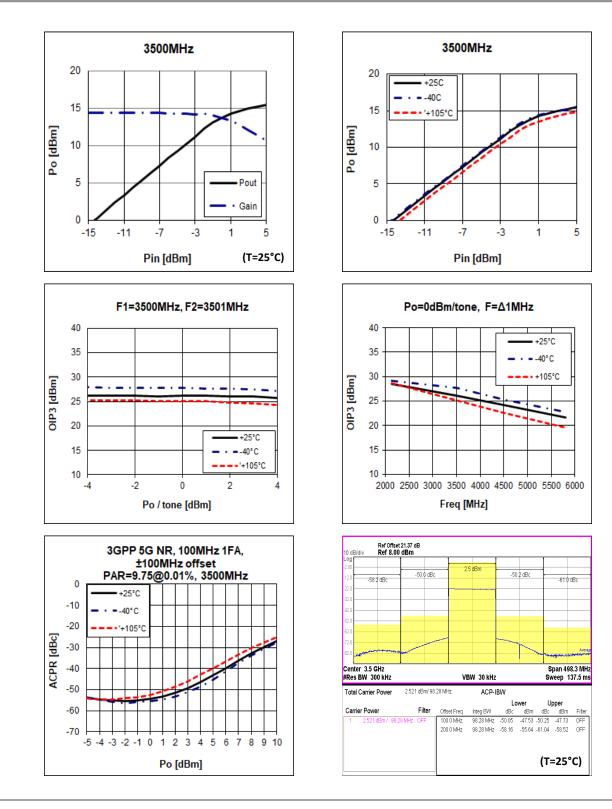
40-6000 MHz BROADBAND AMPLIFIER



•website: <u>www.berex.com</u>

•email: sales@berex.com





•website: <u>www.berex.com</u>

•email: sales@berex.com

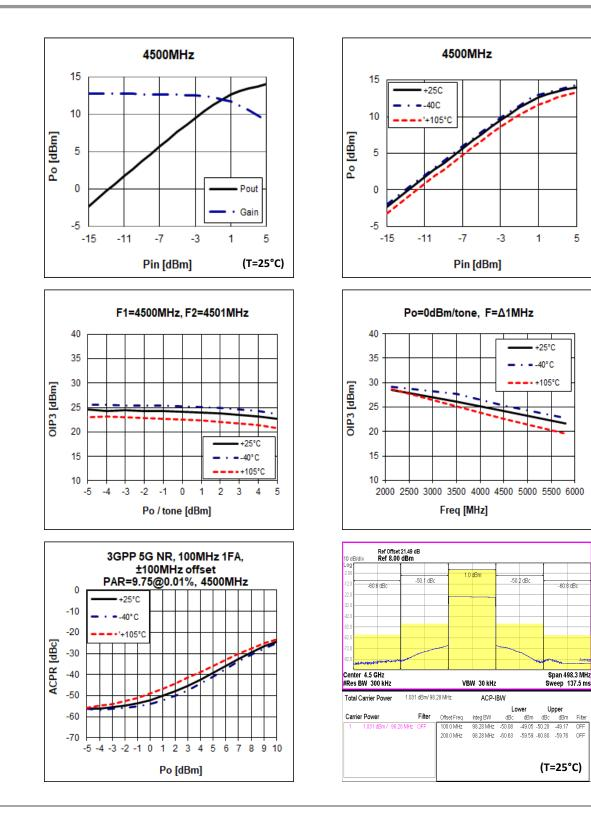


5

-60.8 dBc

dBm Filter

40-6000 MHz BROADBAND AMPLIFIER



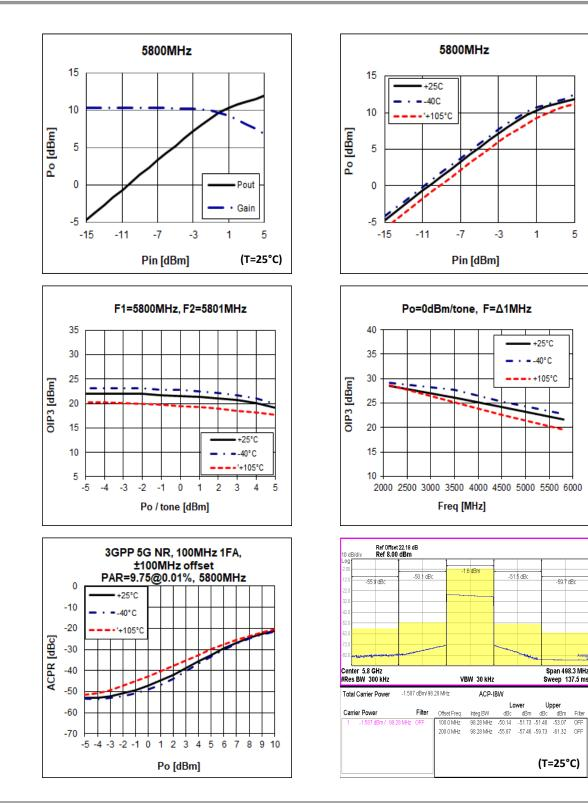
•website: www.berex.com

•email: sales@berex.com



5

40-6000 MHz BROADBAND AMPLIFIER



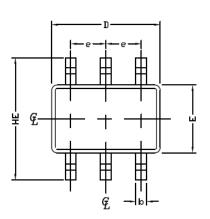
•website: www.berex.com

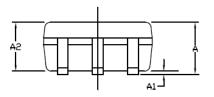
•email: sales@berex.com

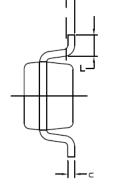
Filter



Package Outline Dimension





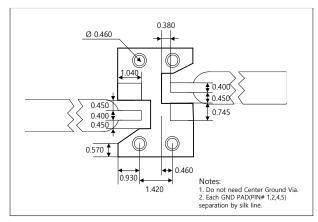


0.150

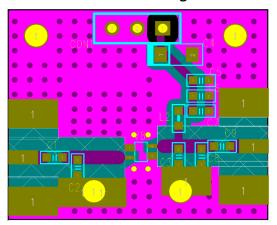
SYMBOL	MIN	MAX
E	1.15	1,35
D	1,85	2,25
HE	2,00	2,30
A	0,80	1,00
A2	0.80	0.91
A1	0.00	0.09
e	0,65	BSC
ø	0.15	0.30
C	0.08	0.25
L	0.21	0.41

Suggested PCB Land Pattern and PAD Layout

PCB Land Pattern



PCB Mounting



Note : All dimension _ millimeters

BeRex

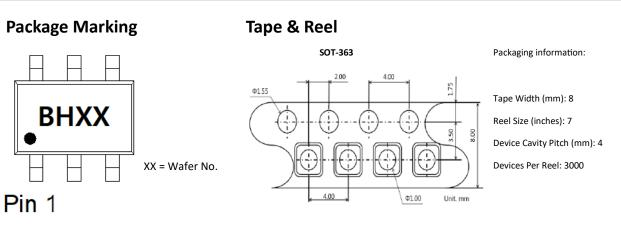
PCB lay out _ on BeRex website

•website: <u>www.berex.com</u>

•email: <u>sales@berex.com</u>







Lead plating finish

100% Tin Matte finish

(All BeRex products undergoes a 1 hour, 150 degree C, Anneal bake to eliminate thin whisker growth concerns.)

MSL / ESD Rating

ESD Rating:	Class 1B
Value:	Passes <1000V
Test:	Human Body Model (HBM)
Standard:	JEDEC Standard JS-001-2017
MSL Rating:	Level 1 at +260°C convection reflow
Standard:	JEDEC Standard J-STD-020



Proper ESD procedures should be followed when handling this device.

BeRex

•website: www.berex.com

•email: sales@berex.com



RoHS Compliance

This part is compliant with Restrictions on the Use of Certain Hazardous Substances in Electrical and Electronic Equipment (RoHS) Directive 2011/65/EU as amended by Directive 2015/863/EU. This product also is compliant with a concentration of the Substances of Very High Concern (SVHC) candidate list which are contained in a quantity of less than 0.1%(w/w) in each components of a product and/or its packaging placed on the European Community market by the BeRex and Suppliers.

NATO CAGE code: